

2404WD/2406WD Wide Format



Fully featured wide format digital imaging.

Savin



Wide format flexibility in a single compact unit

When you think of wide format document production, the words "small space" don't usually come to mind. Until you discover the Savin 2404WD/2406WD wide format systems. Digital imaging technology means you can securely print, copy, scan, distribute and archive with one surprisingly compact unit.

Saving space is great. Saving time is even better. Improve turnaround time when you output documents at a quick 4 or 6 D-size prints-per-minute— a mere fraction of the time it would take a traditional wide format ink jet plotter or analog copier to produce a single document.



The large, backlit, easy-to-read control panel puts extensive capabilities at your fingertips.

Step up to simplicity

For all of their advanced capabilities, the Savin 2404WD/2406WD systems are refreshingly easy to use.

- Produce and distribute documents quickly and easily using the large, backlit control panel with two types of displays—simple and even simpler.
- Handling awkward wide documents is simple with multiple input and output choices.
- Change paper in a snap thanks to the industry's easiest front-loading paper roll trays and flanges, and optional paper cassettes.
- Increase copy/scan/print productivity by editing documents or stamping them with the dates, page numbers or other data prior to filing or retrieving documents for reprinting.

Put quality close at hand

Why rely on costly, time-consuming outsourcing? The Savin 2404WD/2406WD systems bring high-quality production in house and under your control.

- Produce crisp, clear black & white documents with 600 dpi resolution.
- Create vivid details and fills with 256-grayscale levels.
- Print copies that have the quality of an original.
 Simply select the type of the original—Text/Photo,
 Drawing or Special—and the Savin 2404WD/
 2406WD systems automatically adjust to produce sharp, clear reproductions.

www.savin.com

Expand your printing capabilities

The Savin 2404WD/2406WD systems give you the choice of two controller options, so you can configure the system to meet the specific needs of your operation.

Embedded Printer Controller Option

- Maintain a small, single footprint and easily handle the most common file formats with the embedded printer option. This is a simple solution for smaller architectural or engineering firms and workgroups.
- Simply and easily print HP-GL 1/2, TIFF, CALS and PDF file formats, and define print output parameters.
- Combine documents from different applications, and manage, distribute and retrieve documents without having to open specific applications.
- Check toner and paper levels, change print queues, merge jobs, receive e-mail error notifications, and more right from your desktop using the WebImageMonitor utility.
- Web Printing allows job building from a variety of files and directories.
- Print to Document Server to build job sets from prints, copies and scans—remotely or at the system.

External RW-3600 Printer Controller

- Operate with maximum speed, advanced capabilities and the flexibility to print directly from CAD, Windows, Mac, Unix and AS/400 operating systems; the optional RW-3600 controller is an ideal network solution.
- Print a wide variety of advanced file formats including HP-GL, HP-GL2, HP-RTL, TIFF, Calcomp906/907, WMF, BMP, CALS, T6X, CIT, PCX and RLC.
- Scan-to-DWF and output DWF documents with the DWG/DXF/DWF option without having to use AutoCAD.
- Create advanced job submission parameters, including adjusting pen widths and adding stamps.
- Use the optional PLOTBASE and PLOTCLIENT server software to:
- Print documents up to 49 feet long.
- Plot drawings directly to the Savin 2404WD/ 2406WD systems, eliminating the need to print on slow, costly inkjet plotters.
- Prioritize print jobs automatically from multiple users across your organization.
- Manage usage by account for unlimited client seats.
- Offer your clients the convenience of transmitting print jobs from remote locations using the Internet via PLOTCLIENT Web.

Choose the scanning option that's right for you

Dramatically improve productivity and reduce costs with your choice of scanning options.

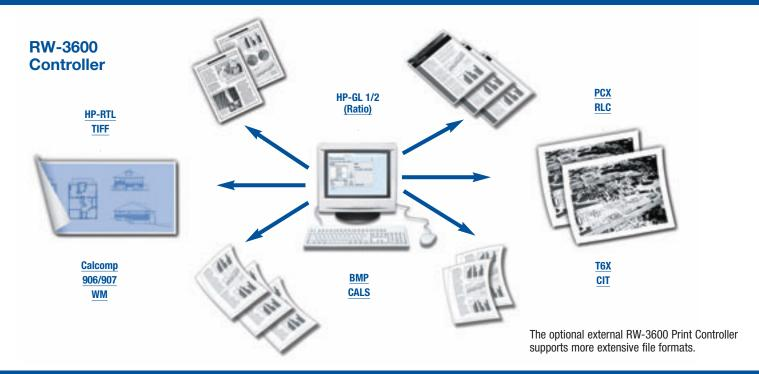
Embedded Scanner with GW Architecture

- Maintain a small footprint and gain the capability of previewing up to a 12" x 18" image prior to transmission.
- Scan-to-Email: Eliminate postage and overnight delivery costs by scanning documents and instantly e-mailing them anywhere in the world. Access unlimited e-mail addresses directly from your company's address book to simplify the process even further.
- Scan-to-Folder: Save space and time by converting paper copies to electronic files and store them on the hard drive.
 Designated network users can easily find, retrieve, access, review and update the files.
- Scan-to-FTP: Send large files quickly when you bypass the mail server.
- Scan-to-URL and Scan-to-NCP (Novell protocol): Reduce network congestion with Scan-to-URL and Scan-to-NCP, which e-mails a URL or NCP link to access a document rather than sending an entire file; documents are available for remote Web retrieval 24/7 by authorized users.

Embedded Print Controller



COMPACT > VERSATILE > FAST > SECURE > PRODUCTIVE >



RW-3600 Controller with Scan Option

Take productivity to a whole new level with the RW-3600 Controller Scan Option which offers advanced capabilities that let you:

- Instantly view full images for quick cleanup or more extensive image editing and merging.
- Add documents to job sets anywhere in any directory with the "drag and drop" feature.
- Capture metadata at the time of scanning for easy lookup and retrieval.
- · Scan to DWF, PDF, multi- and single-page in a number of raster file formats.

Store, access and edit with ease

Maximize storage, minimize effort and realize savings with the Savin 2404WD/ 2406WD systems' innovative Document Server.

 Quickly and easily store documents on the standard 80 GB hard drive Document Server for up to 180 days. And, instantly access documents, work files and projects in progress from the Savin 2404WD/2406WD systems directly or from your PC.

Put an emphasis on security

Safeguard proprietary company information and maintain client confidentiality with some of the industry's most robust security enhancements.

- Keep files secure with Windows Authentication, which requires user names and passwords to print specific files.
- Prevent attempts to intercept data during transmission using the data encryption tool.
- Eliminate the possibility of recreating data from the unit's hard drive with the optional data overwrite feature.


Your Environmental Partner

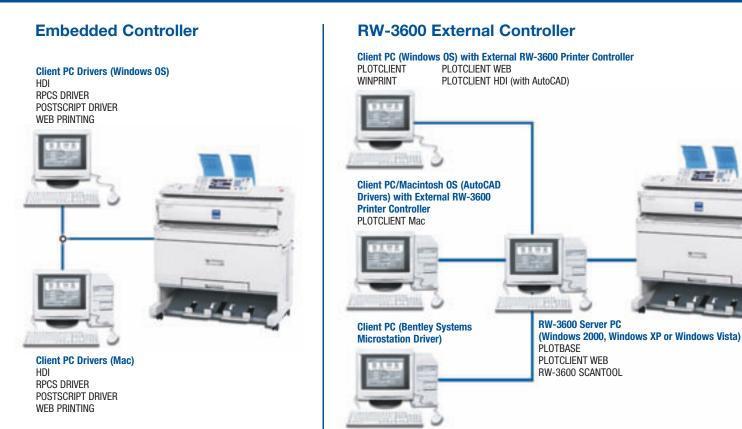
Savin continues its long-standing commitment to developing office solutions with environmentally friendly and superior energy- and supply-saving features, without compromising productivity, including:

- · Quick Start-Up (QSU) Technology
- Power-Saving Sleep Mode
- Duplex and Combine Copy Modes
- Toner Recycling
- Low Noise Levels
- · Minimal Ozone Emissions
- Restriction of Hazardous Substances Compliant (RoHS)











2404WD/2406WD SPECIFICATIONS

COMPACT > **VERSATILE >** FAST > SECURE > PRODUCTIVE >

ENGINE

Configuration Copy/Printing Process

Paper Source

Desktop Electro-photographic printing

1 or 2 roll paper cassette drawer (optional)

Paper cassette tray (optional) Warm-Up Time Less than 120 Seconds First Copy 34 seconds (E-Size) 2406WD: 6 cpm; 3.14 ips (D-Size) Copying Speed

2404WD: 4 cpm; 2.36 ips (D-Size) Resolution 600 dpi x 600 dpi

Grayscale 256 levels Grayscale Printing 2 levels

Reduction/Enlargement 18 presets; 25% to 400% by 0.1%

increments

Multiple Copies 1 to 99 (ten key input) **Cutting Method** Synchronized, preset cut, variable

Standard Memory 1 GB (Shared with Copy/Printer/ Scanner applications)

Standard Hard Drive PC Interface

Standard connection to external PC for RW-3600 controller Original/Copy Size Maximum: 36" x 590" (49 ft.); Minimum: 8.5" x 8.5"; 36" x 78" bypass

Top; Top Rear (curled); Rear Original Exits Copy Exits Top: 50 Sheets (Plain Paper D-size

• Standard Document Server: Store, Copy, Print or Scan

• Drawing Mode (Default), Text Mode, Text/Photo Mode;

Other Modes, Photo Mode, Generation Mode, Pasted Original

• Auto Reduce/Enlargement, User Auto Reduce/Enlargement,

Preset Reduce/Enlargement, Zoom, Size Magnification,

Directional Magnification, Directional Size Magnification,

• Image Overlay, Format Overlay, Negative/Positive, Mirroring,

• Preset Stamps, User Preset Stamps, Date Stamp, Page Stamp

(2 rolls)

Up to 20 D-size sheets

1 or 2 roll feeder options;

holds rolls 36" x 590" (49')

2 holders. 36" x 590" (49'):

max. roll diameter 6.88'

Adjustable up to 12" x 18". Holds

up to 250 sheets (17 lb. - 22 lb.)

Dimensions (WxDxH): 42" x 28.3"

Weight: 154 lbs. (1 roll); 158.7 lbs.

Bottom: 40 Sheets (Plain Paper D-size LEF) 120V 15A 60Hz

Power Source Dimensions (WxDxH) 42.5" x 25" x 22" Weight 235 lbs.

COPIER FEATURES

Mode, Background Line Mode

Auto Paper Selection (APS)

• Job Program (Up to 10 Jobs)

• Cut Sheet Tray (Option)

Fine Magnification

Double Copy, Combine

COPIER OPTIONS

Paper Cassette Tray

Roll Feeder Table

Documents

Job Interrupt

Stamping

Rear Stacker

Roll Holders

• Electronic Sort

EMBEDDED PRINTER CONTROLLER (Option)

Controller Board Embedded Print Speed

2404WD: 4 ppm D-size LEF, 2 ppm E-size SEF

2406WD: 6 ppm D-size LEF, 3 ppm E-size SEF

600 dpi Print Resolution

HDD 80 GB (Shared with other applications such as Copy/Scanner)

RPCS, PS3 emulation, HDI Supported Drivers HP-GL1/2, HP-RTL, TIFF, CALS, PDF Supported File Formats TCP/IP, IPX/SPX, AppleTalk Network Protocol

EMBEDDED PRINTER CONTROLLER FEATURES

Auto Paper Select

 Roll Select Output Tray SelectLocked Print

Sample Print

 Border Setting Pen SettingLanguage Setting

 On-line Help Menu Document Server Transparency Mode Media Selection · Limitless Paper Feed

 Multiple Print Sets Set X and Y Axis

 Magnification Mirror Setting

 Stamp Setting Set Up Launcher

 Combine Images Remote Print Via Internet

Data Overwrite Security

EMBEDDED SCANNER (Option)

Controller Board Embedded

2404WD: 4 spm D-size (2.36 ips) Scan Speed

2 spm E-size

2406WD: 6 spm D-size (3.14 ips)

3 spm E-size

Scan Resolution Scanner Features Up to 600 dpi Scan-to-Email Scan-to-Folder Scan-to-URI Scan-to-NCP TWAIN Scanning TIFF, PDF, JPEG

File Formats

RW-3600 PRINTER CONTROLLER (Option)

PC Server Requirements

Controller Type

External PC Server (PC not included must be purchased separately from appropriate vendor)

PC Requirements

Operating System

Windows 2000 Professional SP4, Windows XP Professional SP2 or Window Vista: Business. Enterprise

or Ultimate

Processor Recommended: Intel Pentium 4 with 2 GHz or higher 2.0 or higher x 1 with 3.3V or 5V

PCI Interface Slot auto adaptive, maximum load 5A Min. 2 GB for 49' printing/scanning RAM Memory

19.68' or less: Min 1024 MB Hard Drive

20 GB free space 10/100Base-T Ethernet, TCP/IP Network Interface configuration

1024 x 768 (Recommended) Monitor TCP/IP, IPX/SPX, Ipr/Ipq, HTML, SMB (as of Windows 2000) Network Protocol

2406WD: 6 ppm @A1/D size (LEF) Print Controller

3 ppm @A0/E size(SEF) 2404WD: 4 ppm @A1/D size (LEF) 2 ppm @A0/E size (SEF)

Supported file formats: Standard: HP-GL, HP-GL2, HP-RTL, TIFF, DWG, Calcomp906/907, WMF, BMP CALS (1&2), T6X, CIT, PCX, RLC

Unix Support Redhat Linux 6.x-7.1 HP-UX 10.x/11.x

Sun Solaris 2.6/7.x/8.x SCO OpenServer 5.x (up to 5.06)

Mac Support From OS 8.6 - 10.4

RW-3600 PRINT CONTROLLER FEATURES

Media Selection

• Limitless Paper Feed

Output Tray Select

Locked Print

Magnification

Mirror Setting

· Stamp Setting

Set Up Launcher

· Combine Images

• Auto Paper Select

Roll Select

• Image Rotation Multiple Print Sets

• Sample Print

Border Setting

Pen Setting

 Language Setting • Online Help Menu

Document Server

• Remote Print Via Internet • Priority/Account Printing • Simultaneous Scanning and Printing

• Print Queue Management

RW-3600 SCANNER (Option)

External PC Server Controller Type

Maximum Continuous 2404WD: 6 spm D-size SEF (200 dpi, Scan Speed

1 bit)

2406WD: 6 spm D-size SEF (200 dpi, 1 bit)

150 - 600 dpi

Resolution

(1200 dpi with enhancement) 8.26" x 11.6" – 36" x 11.8' 36" x 19.2' with SP setting Scan Size 36" x 49.2' with SP setting File Format

TIFF (single/multi page,

uncompressed/G3/G4), T6X, BMP, RLC, HP-RTL, PCX, CALS1&2

Options: PDF (single/multi page), DWF SCANTOOL software

Same as printer controller spec. Maximum Continuous 2404WD: 4 spm/A1SEF, D-size SEF

(200 dpi, 1 bit) 2406WD: 6 spm/A1SEF, D-size SEF

(200 dpi, 1 bit)

150 - 600 dpi

(1200 dpi with enhancement)

SCANNER FEATURES

· Contrast Setting

Scanner Software

Controller Type

Scan Speed

Resolution

· Reading Area Setting

Continuous Input

Mirror

Invert

Rotation

Scan Modes

 Integrated Editor Scan-to-Folder

Scan-to-Email

• Scan-to-FTP

Scan-to-NCP

• Archiving & Retrieval • Image Editing

Change & View - Add & Cut

Merge

Scan-to-Document Management System

Preview Scans – Full Screen

CONTROLLER OPTIONS

Scan option

DWG/DXF/DWF: Scan to DWF (w/scan option), Print DWG/DXF without AutoCad application True Adobe PostScript 3

CGM (Computer Graphics Metafile)



Adobe PostScript 3









www.savin.com

Savin Five Dedrick Place, West Caldwell, NJ 07006

SAVIN® is a registered trademark of Ricch Americas Corporation. Windows® and Windows® 95/98/Me/NT4.0/2000/XP are registered trademarks of Microsoft Corporation. Macintosh®, Mac® OS and AppleTalk® are registered trademarks of Apple Computer, Inc. Adobe® and PostScript® are registered trademarks of Adobe Systems, Inc. PCL® is a registered trademark of Hewlett-Packard Company. RPCS™ is a trademark of Ricch Company, Ltd. All other trademarks are the property of their respective owners. Print speed may be affected by network, application or PC performance. Specifications and external appearances are subject to change without notice. Products are shown with optional features. Printed in U.S.A. on recycled paper. S2555